Everybody gets a Gig

My Goal:
Put broadband in
every conversation
around Maine's
economy.

Build stronger community partnerships.

Expand the understand of the potential of broadband

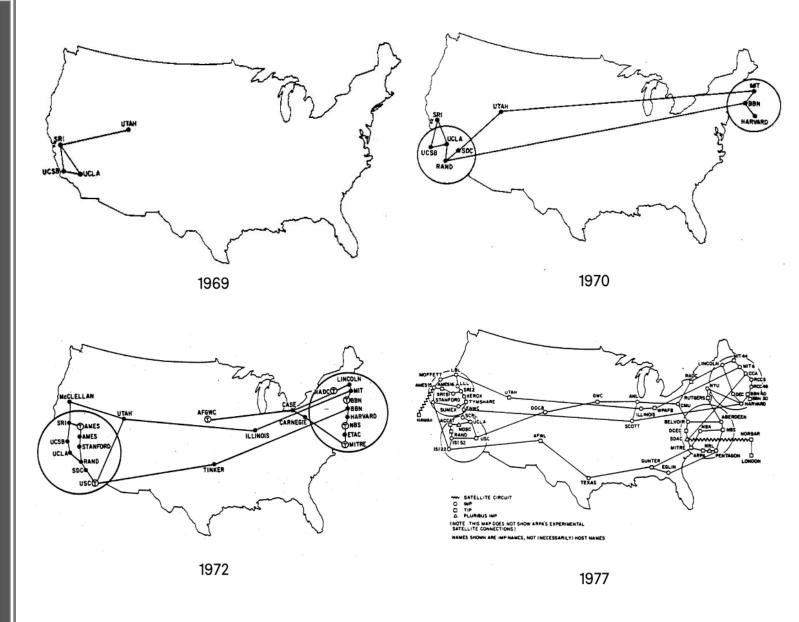
How we build this stuff is important.

Who owns it is important.

Get real data on economic impact.

Everybody gets a GIG! (bit)

Where it Started





We are using more. LOTS MORE. That is only going to increase.

- World Wide Users:
- 12/1995 16 M 3/2019 4,346M (up 33M since 12/2018)
- Average monthly data use for households grew from:
 - 2017: 201.6 gigabytes
 - 2018: 268.7 gigabytes in 2018
 - Growth rate of 33
 - An increase of 67.1 gigabytes in just a YEAR
 - EVERYBODY NEEDS ACCESS TO A GIG(bit)

What Is the Difference Between Upload and Download Speed?

Download speed: how quickly your Internet connection can retrieve data from the Internet (web pages, video, cat photos, etc.)

Upload speed: how quickly your Internet connection can send data from your devices up to the Internet (uploading video to YouTube, sending documents via email, etc.)

Download is how the world talks to Maine. Upload is how Maine talks to the world.

Satellite

PROS:

- Not based on a network connection.
- Can reach places where there is nothing for miles.

CONS:

- Latency issues
- Low speeds
- Data Caps.

Future?

Many companies launching LOTS more satellites, But many, many, many more are required

Technology: DSL

Digital Subscriber Line (DSL)

Used primarily by traditional telephone system operators to deliver Internet services over twisted pair copper telephone wires.

Speed depends on closeness to the digital subscriber line access multiplexer (DSLAM). Generally seen as 10/1, but can be higher.

Very High data rate Digital Subscriber Line (VDSL). An extremely fast connection, VDSL is asymmetric, but only works over a short distance using standard copper phone wiring. Can be as high as 52/16, but distance to the DSLAM is the deciding factor on speed.


Hybrid Fiber / Coax - network architecture utilized by the cable system operators here in Maine.

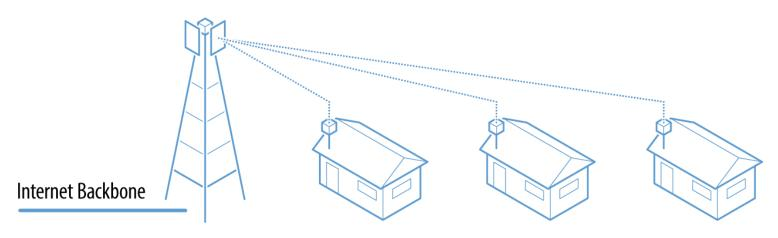
Fiber-optic trunk lines provide adequate bandwidth for future expansion.

 Community Level: an optical node translates the signal from a light beam to an electrical signal, and sends it over coaxial cable lines for distribution to subscriber residences.

Data over
Cable Service
Interface
Specification
(DOCSIS)

 DOCSIS 3.1, is capable of supporting Internet speeds of up to 10 Gbps, but most providers are currently offering speeds of 1 Gbps or less for residential users.





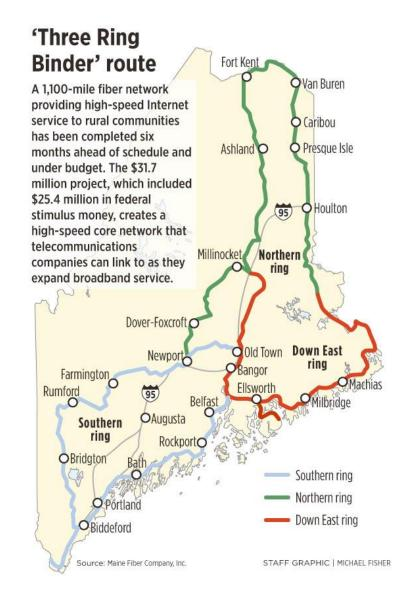
- Wireless broadband wireless devices or systems used to connect two fixed locations with a radio or other wireless link.
- Often a cost effective alternative to laying or leasing fiber
- Line-of-sight is usually necessary
- Speed limits are based on spectrum used, but can be similar to DSL or Cable.

Fiber-to-the-Premise (FTTP) A network utilizing fiber optic cables (Glass) directly to the home or business and is capable of offering virtually unlimited symmetrical bandwidth.

Most FTTP networks can offer 1 Gbps of bandwidth in both download and upload directions, with some providers offering 2 Gbps and even 10 Gbps service capacity (or more)

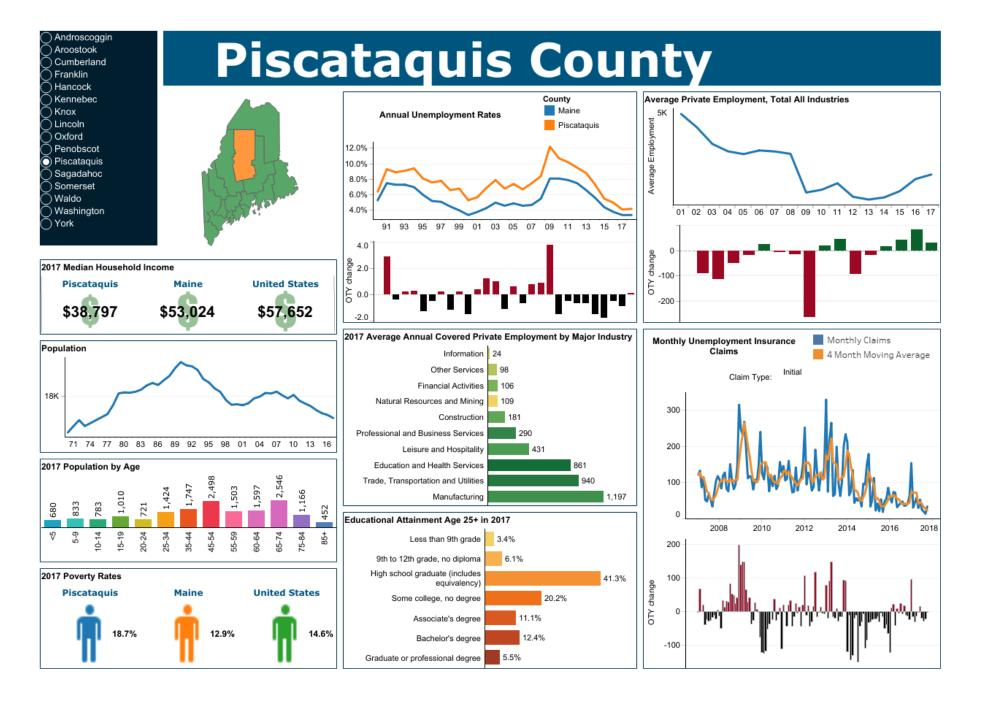
Maine Assets

- 3 Ring Binder
- Maine School Library Network
- Great Local providers/Vendors
- Maine Broadband Coalition ©
- ConnectME ©
 - Community Planning
 - Infrastructure
- Momentum



MAINE HOUSEHOLD DATA 25/3 MBPS					
			% of households		
		Households with less	with less than 25/3		
County	Total households	than 25/3 Mbps	Mbps		
Maine	722,106	83,144	11.5		
Piscataquis	7,572	5,826	76.94		
Franklin	11,684	6,196	53.03		
Hancock	23,748	8,290	34.91		
Waldo	16,820	5,395	32.07		
Washington	14,065	4,399	31.28		
Oxford	20,723	5,498	26.53		
Somerset	21,376	4,917	23.00		
Aroostook	29,852	5,080	17.02		
Lincoln	15,021	1,385	9.22		
Penobscot	61,787	5,461	8.84		
Sagadahoc	15,613	1,366	8.75		
Knox	16,813	1,276	7.59		
Kennebec	50,829	1,047	2.06		
York	82,588	972	1.18		
Cumberland	117,871	1,068	0.91		
Androscoggin	44,747	318	0.71		

- Dramatic gap between rural and urban counties
- Developed using FCC Form 477 data which assumes that if one address in a census block is covered the entire block is covered so the availability is overstated.
- Information is accurate from a directional perspective and is aligned to what the FCC will use to make their decisions.



) Androscoggin **Kennebec County**) Aroostook Cumberland) Franklin) Hancock Kennebec County Average Private Employment, Total All Industries) Knox Kennebec Annual Unemployment Rates) Lincoln Maine) Oxford 음 43K 8.0%) Penobscot) Piscataguis \$ 42K) Sagadahoc 6.0%) Somerset) Waldo 4.0%) Washington 01 02 03 04 05 06 07 08 09 10 11 12 13 14 15 16 17) York 91 93 95 97 99 01 03 05 07 09 11 13 15 17 2.0 change 2017 Median Household Income **United States** Kennebec Maine 0.0 \$50,116 \$53,024 \$57,652 2017 Average Annual Covered Private Employment by Major Industry Monthly Claims Monthly Unemployment Insurance Population Claims Natural Resources and Mining | 351 4 Month Moving Average 120.. Claim Type: 115.. Financial Activities 1,504 110.. 2,009 Construction 105.. Other Services 2.059 1.000 100. Manufacturing 71 74 77 80 83 86 89 92 95 98 01 04 07 10 13 16 Leisure and Hospitality 5.075 Professional and Business Services 5,283 2017 Population by Age 11,748 Trade, Transportation and Utilities 6,687 Education and Health Services 12,658 2,677 Educational Attainment Age 25+ in 2017 2008 2010 2012 2014 2016 75-84 Less than 9th grade 3.6% 400 9th to 12th grade, no diploma High school graduate (includes 2017 Poverty Rates equivalency) Kennebec Maine **United States** 20.7% Some college, no degree 10.6% Associate's degree 12.9% 14.6% 16.4% Bachelor's degree Graduate or professional degree

Digital Age Makes Possible:







2017 Digital Economy in the US

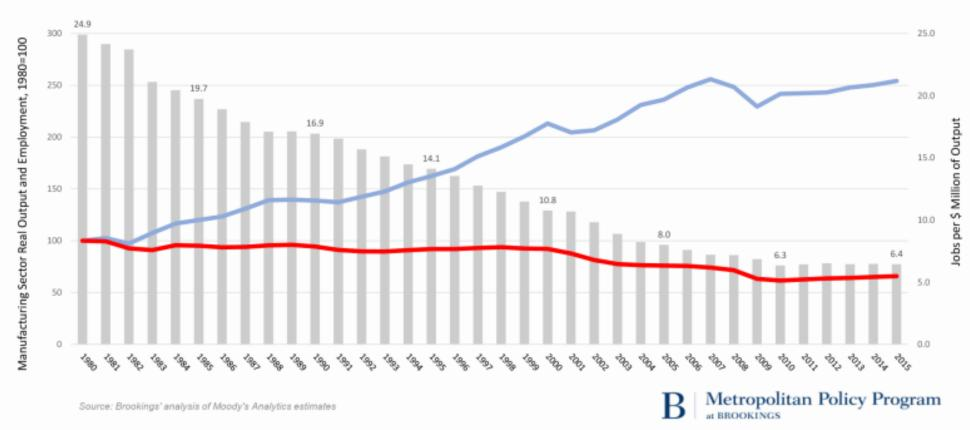
2006-2016 Growth Rates:
Digital Economy 5.6%
Overall Economy 1.5%

- 5.1 Million Jobs
- 6.9% of GDP (\$1.35 Trillion)
- \$132,223 in average compensation

BUT GUESS WHAT? You need to be connected to a fast, reliable network

Jobs vs. Productivity





Significant Changes in workforce are here

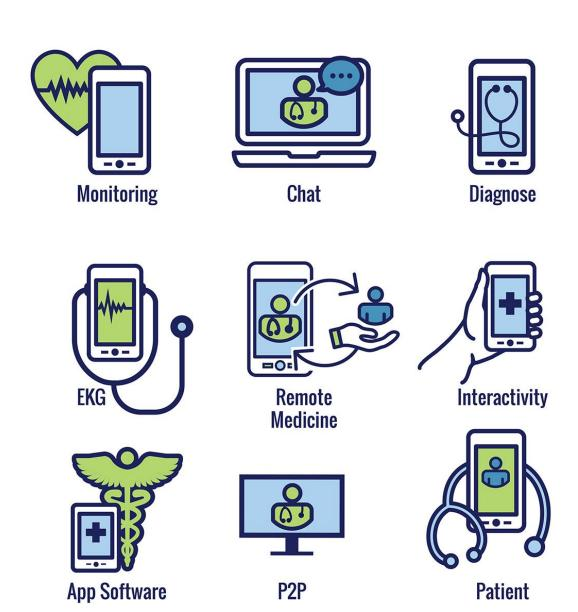
- Up to 54 million workers in the US (one-third of workers) in 2030 may need to switch occupational categories
- Google, Apple and 12 other companies no longer require a B.A
- 82% of middle-skill jobs require digital skill, and increase of 4% since 2015 (46% of all jobs)

sources: McKinsey Global Institute (2017)
Capital One; Burning Glass, and Glass Door



Telehealth

Most significant innovation in modern Health care Mobile health is a \$23B industry, expected to grow to \$102B by 2022.



Telework:
21st Century
Economic
Development

50% of US workforce hold jobs that are compatible with Telework

- Teleworkers can save \$4000 per year by not commuting
- Companies can save \$2000 a year per employee
- Increased productivity and reduces turn over
- Environmental savings from less transportation, smaller building, less heat and air conditioning.



Digital Inclusion – taking advantage of the promise of the internet

Adoption of broadband technologies AND

Its meaningful use to get the full advantage of social and economic benefits

Affordable connections

Affordable devices

What are the required components

Affordable and Robust high speed connection

Internet Enabled devices that meet the needs of the user

Digital literacy training

Quality technical support

Applications and online content that encourage selfsufficiency, participation and collaboration

source: National Digital Inclusion Alliance

Economic Benefit – Justifying the Funding

County (MN)	Public Investment	Annual Econ Benefit*	Real Estate Increase**
Beltrami	\$1,432,000	\$38,631,700	\$102,593,266
Crow Wing	\$15,123,450	\$67,412,150	\$214,662,149
Goodhue	\$542,262	\$32,774,600	\$104,825,572
Lake	\$83,418,170	\$13,695,550	\$38,547,421
Sibley	\$9,850,011	\$8,604,350	\$20,162,085

Formulating Broadband Value

There are some formulas available that help quantify the value of broadband at the individual level:

Using those formulas, here are the loosely calculated potential annual economic benefits realized by the counties:



^{1.}Using numbers from an earlier study by Ohio State University Swank Program, Roberto Gallardo at Purdue Extension determined that a rural home without broadband misses out on \$1,850 in economic benefits per year.

^{2.}FTTH Council released a study showing access to fiber-delivered Internet boosts home values by up to 3.1 percent.

^{* –} Determined number of households served based on percent of broadband coverage and multiplied by \$1,850

^{** –} Determined number of households served based on percent of broadband coverage and multiplied that by 3% of average house sale amount in county

Some Data Points

Strategic Networks Group: studies from North Carolina, Virginia, Kentucky, Illinois, and Nebraska show:

- \$5 million economic development impact for every 1,000 broadband passes installed.
- 23.4 percent of <u>all</u> new jobs created directly attributable to broadband.

Small businesses (less than 20 employees) are especially dependent on high speed internet.

28 percent of new jobs are attributed to using the Internet.





^{*} The SNG study, conducted between February and October 2010, revealed the potential of broadband for competitiveness and economic opportunity. http://sngroup.com/tag/broadband-economic-impacts/

What is happening now in Maine

Community Planning

Federal Funding - USDA

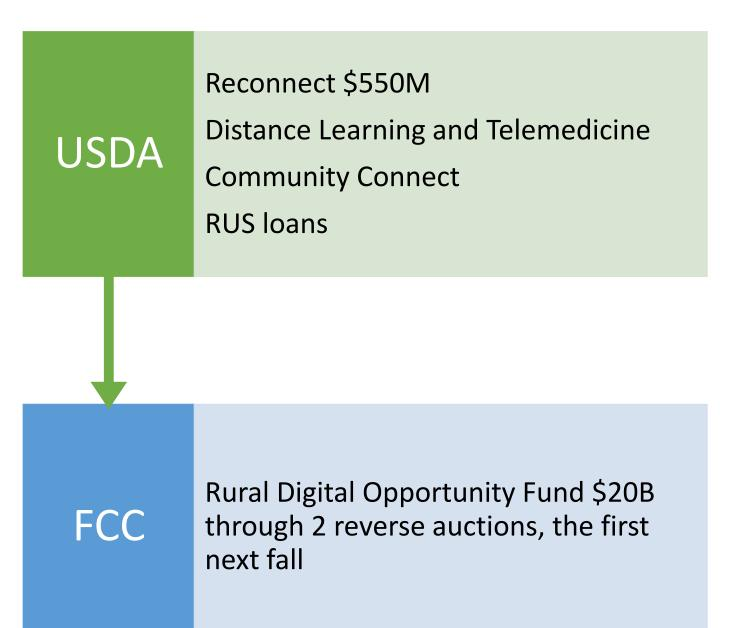
Next round of grants

FCC

Maine Community Foundation

Potential Telehealth initiative

Federal Funding



Funding: Where we are right now.

ConnectME Fund (.25% on landlines and broadband – about \$900K)

\$2m in the Governor's Budget

Bond bills. Infrastructure only, but can be used for engineering related to infrastructure build.

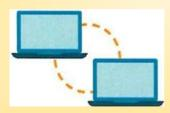
CMP Power Line?

Foundations (Libra) Other potential investors.

Unlocking Rural Maine's digital potential

Broadband as an economic tool is cheap

- \$47 B per year to GDP
- 360,000 jobs in the next three years
- 4:1 ROL on investment



Increase Connections in Rural Maine



Increase the talent pipeline of candidates trained in digital skills (cloud, digital marketing)



Increase adoption of digital training and digital tools by rural small businesses so they can scale their operations

What can you do?

