

MaineHousing Federal Funds Report

2024



MaineHousing 26 Edison Drive, Augusta, Maine 04330 1-800-452-4668, Maine Relay 711 mainehousing.org For more information, contact Erik Jorgensen, Senior Director of Government Relations & Communications 207-626-4640

mainehousing.org | 207-626-4600

2024 MaineHousing Administration

Board of Commissioners

- Chair Frank O'Hara, independent public • policy consultant
- Daniel Brennan, Director of MaineHousing 0
- Henry Beck, Treasurer of the State of Maine 0
- Noël Bonam, AARP Maine's State Director 0
- Laura Buxbaum, Senior Vice President, ٢ Public Policy and Resource Development for Coastal Enterprises, Inc.
- Elizabeth Dietz, former Finance Manager for 0 the Bangor Area Homeless Shelter
- Nancy Harrison, Vice President and 0 Regional Sales Manager for **Bangor Savings Bank**
- Melissa Hue, Director of Economic 0 Opportunity for the City of Portland
- Renee Lewis, Principal and Managing Partner of Bloomfield Capital
- Paul Shepherd, co-owner of Penobscot Home Performance

Director

Daniel Brennan (207) 626-4611 dbrennan@mainehousing.org

Senior Directors

Lauren Bustard **Senior Director of Homeless Initiatives** (207) 626-4613 lbustard@mainehousing.org

Jamie Johnson **Senior Director of Operations** (207) 501-5840 jjohnson@mainehousing.org

Erik Jorgensen Senior Director of Government Relations & Communications (207) 626-4640 ejorgensen@mainehousing.org

Adam Krea Senior Director of Finance & Lending (207) 626-4674 akrea@mainehousing.org

Mission

The mission of MaineHousing is to assist Maine people in obtaining and maintaining quality affordable housing and services suitable to their housing needs.

Vision of Success

All Maine people have the opportunity to live in quality affordable housing.

Maine State Housing Authority ("MaineHousing") does not discriminate on the basis of race, color, religion, sex, sexual orientation, gender identity or expression, national origin, ancestry, physical or mental disability, age, familial status or receipt of public assistance in the admission or access to or treatment in its programs and activities. In employment, MaineHousing does not discriminate on the basis of race, color, religion, sex, sexual orientation, gender identity or expression, national origin, ancestry, age, physical or mental disability or genetic information. MaineHousing will provide appropriate communication auxiliary aids and services upon sufficient notice. MaineHousing will also provide this document in alternative formats upon sufficient notice. MaineHousing has designated the following person responsible for coordinating compliance with applicable federal and state nondiscrimination requirements and addressing grievances: Lauren Bustard, Maine State Housing Authority, 26 Edison Drive, Augusta, Maine 04330, Telephone Number

1-800-452-4668 (voice in state only), (207) 626-4600 (voice) or Maine Relay 711.





Total 2024 Federal Housing Investment

\$655.2 million

\$211.2 million in Home Purchase Assistance
\$256 million in Rental Housing Development
\$131 million in Rental Assistance
\$42.5 million in Energy Assistance
\$84,000 in Home Improvement
\$2.2 million in Homeless Assistance

\$11.9 million in COVID-19 Response Assistance

Maine 2024 Federal Funds

\$655,162,891 in Federal Funds78,654 Households Served46 Homeless Providers Assisted

Second Congressional District \$282,553,402 in Federal Funds 55,019 Households Served 28 Homeless Providers Assisted

Har William

First Congressional District \$372,609,490 in Federal Funds 23,635 Households Served 18 Homeless Providers Assisted

The second second

Maine's 2024 Federal Funding Allocations

Expanding Affordable Housing Opportunities

Home Purchasing

Tax Exempt Bonds

\$211,281,930

Sales of tax exempt bonds provide the funding to purchase the mortgage loans originated and closed by our lending partners who offer our First Home Loan. This program is for first-time homebuyers. The mortgage payments made on these loans are used to pay a majority of MaineHousing's annual operating expenses. In 2024, a total of 925 Maine households utilized the First Home Loan program to purchase their first home.

Rental Housing Development

Low Income Housing Tax Credits, Home Investment Partnerships Program, and Housing Trust Fund

Completed: \$111,405,907

Financed: \$144,586,102

Low Income Housing Tax Credits, Home Investment Partnerships Program, and Housing Trust Fund are MaineHousing's primary sources of funding for new affordable rental housing. MaineHousing's competitive scoring process allocates tax credits among proposed affordable housing developments to ensure we serve areas with the greatest need. 629 affordable housing units completed in 2024 relied on more than \$111 million in federal funds. Additionally, 858 new units were financed in 2024 using more than \$144 million in federal funds.

Improving and Preserving the Quality of Housing

Energy Assistance

Central Heating Improvement Program (LIHEAP grant funded)

\$4,336,530

The Central Heating Improvement Program (CHIP) provides grants for home heating systems repair and replacement. In 2024, MaineHousing improved heating in 1,070 households.

Home Energy Assistance Program (HEAP) - Fuel Assistance

\$26,721,050

MaineHousing uses U.S. Department of Health and Human Services Low Income Home Energy Assistance Program (LIHEAP) funds to provide heating assistance to low-income households, including emergency funds for low-income households experiencing an energy emergency. In 2024, MaineHousing assisted approximately 52,000 homes with their energy expenses and addressed about 7,500 energy emergencies.

Weatherization Assistance Program

\$9,175,504

MaineHousing's Weatherization Program provides grants to low-income homeowners and renters to reduce energy costs by improving home energy efficiency. Weatherization improvements may include insulation, weather-stripping, caulking, and some safety-related repairs. LIHEAP Weatherization funding is used in conjunction with the Department of Energy (DOE) Weatherization Assistance Program funding. In 2024, over \$9.1 million of funding weatherized 382 Maine households.

Heat Pump Program

\$3,895,047

MaineHousing's Heat Pump Program provides DOE grants to low-income homeowners for the purchase and installation of heat pumps to reduce energy costs by improving heating efficiency. In 2024, MaineHousing provided funding to install heat pumps in 765 Maine households.

5 | 2024 Federal Funds Report

925 households

629 units completed

858 units financed

1,070 households

59.792 households

382 households

765 households

Home Improvement

Lead Hazard Control Grant

\$84,032

MaineHousing offers programs that provide grant opportunities to single-family households and owners of rental properties in Maine to help make their homes and rental properties lead safe. Priority for program funds is given to abatement projects for housing in which a child resides and who has been determined to have an elevated blood lead level. These grant funds were not released until late in 2024, which resulted in few remediations being completed prior to the end of the year. Further remediation work continues apace in 2025.

Helping Maine People Attain Housing Stability

Rental Assistance

Section 8 Project Based Rental Assistance (PBCA)

\$90,555,105

This rental assistance is committed to properties developed in the 1970s and early 1980s before Congress terminated the housing program. This assistance maintains the developments' affordability for low-income older adults and families. They pay no more than 30% of their adjusted income to rent in these properties. In 2023, MaineHousing administered rental assistance to 7,980 renter households statewide.

Section 8 Voucher Program

\$38,468,307

MaineHousing provides rental assistance to individuals and families to rent a privately owned apartment that meets our program standards. These standards include passing a HUD quality inspection and signing a Housing Assistance Contract. MaineHousing prioritizes specific populations, including veterans, people who are homeless, and households who participate in our self-sufficiency program. In some instances, vouchers can be used to help finance a home mortgage. MaineHousing administers 31% of Maine vouchers, and in 2024, provided 3,596 renters with vouchers.

Stability Through Engagement Program (STEP)

\$2,130,252 in Federal Home Investment Partnerships Program Funds

MaineHousing's STEP program uses vouchers to rapidly re-house individuals and families experiencing homelessness for up to 24 months. In 2024, the vouchers were allocated to shelters which served 192 households in Maine.

Homeless Assistance

Funding Emergency Shelters and Navigators

\$1,391,803

MaineHousing allocates HUD Emergency Solutions Grant funds to emergency homeless shelters and service providers in Maine. Providers use these funds for operating expenses, as well as housing relocation and stabilization services to rapidly re-house and stabilize individuals and families who are living in shelters and on the streets across Maine. This funding also supports housing navigators employed by the shelters to conduct comprehensive assessments of clients, create housing stability plans, assist with housing search and placement, and support clients beyond shelter to ensure housing stability. In 2024, MaineHousing provided funds to 46 homeless service providers.

Continuum of Care (CoC) Planning Grant

\$505,575

MaineHousing applies for this funding on behalf of the Maine Continuum of Care (CoC) which supports and improves the CoC's operations. This includes a number of tasks, including monitoring CoC and Emergency Solutions Grant-funded projects. This support significantly benefits agencies and programs that provide housing services for those experiencing homelessness in Maine.

6 2024 Federal Funds Report

4 households

192 households

46 providers

7,980 households

3.596 households

Homeless Management Information System (HMIS) Grant

\$344,888

The Maine CoC designated MaineHousing as the State's HMIS Lead. MaineHousing receives the funds from the HMIS Grant to fund the system administration and software system that collects HUD-required data and helps inform our understanding of shelter use in Maine. In 2024, HMIS funds were used to record and report data on people sheltered through Emergency Shelter, Rapid Rehousing, Transitional Housing, Permanent Housing, Permanent Supportive Housing, and Veterans Affairs Supportive Housing (VASH) programs. Data was also recorded for people participating in Street Outreach, Runaway and Homeless Youth, and Veterans' programs. These data contribute to a range of information used to help make policy decisions that best serve Maine's homeless population.

COVID-19 Response Assistance

Emergency Rental Assistance (ERA)

\$2,100,000

MaineHousing launched the Emergency Rental Assistance program in March 2021 with the receipt of an initial \$200 million in stimulus funding and an additional \$152 million later that year. These monies were combined with MaineHousing's StateHOME funds, CDBG funding, and the Coronavirus Relief Fund. This program came to an end during 2023 and final funding disbursements were issued in 2024.

Homeowner Assistance Fund (HAF)

\$9,791,670

The Housing Assistance Fund was created to help Maine homeowners who found themselves facing a COVID-19-related financial hardship that caused them to fall behind on home-related expenses. In 2024, MaineHousing distributed \$9.7 million in federal relief funds to 1,460 homeowners across the state to provide assistance with mortgage reinstatements and payments, utility bills, property taxes, and homeowner association fees.

1,001 renter households

1,460 households

Housing Demographics for Maine Data sources: 2023 American Community Survey, 1-year Estimates*

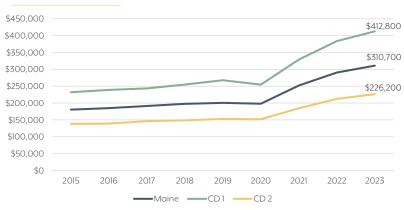
Maine People in Need	1st D	District	2nd [District	M	aine
Households with Income:	Owners	Renters	Owners	Renters	Owners	Renters
<= 30% Area Median Income (AMI)	23,600	10,691	25,625	10,332	50,315	22,105
> 30% to <= 50% AMI	24,462	8,373	23,703	10,775	48,663	18,446
> 50% to <= 80% AMI	41,400	12,518	39,824	11,757	80,775	22,943
> 80% to <= 100% AMI	23,861	7,194	25,985	6,718	47,919	14,692
> 100% AMI	114,469	40,275	115,516	39,009	230,772	79,455
Total	227,792	79,050	230,652	78,591	458,444	157,641

Housing, Affordability by Region	1st District	2nd District	Maine	United States
Median Home Price	\$412,800	\$226,200	\$310,700	\$340,200
Median Household Income	\$86,981	\$61,748	\$73,733	\$77,719
Income Needed to Afford Median Home Price	\$130,897	\$81,363	\$102,986	\$114,798
Households Unable to Afford Median Home Price	64%	56%	59%	58%
Median Gross Rent (2-Bedroom)	\$1,612	\$1,045	\$1,271	\$1,401
Renter Households Unable to Afford Median 2-Bedroom Rent	67%	67%	65%	66%

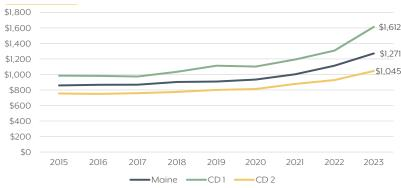
^{*} As noted above, these figures are from the most recent American Community Survey, from 2023. More current data exists for some of the metrics on this page -- for example, Maine's 2024 median home price is available from the Maine Association of Realtors. For consistent comparison across all of the above metrics, both tables present data from a single source.

Rising Home Prices, Rents, and Incomes Data sources: 2015 – 2023 American Community Surveys, 1-year Estimates

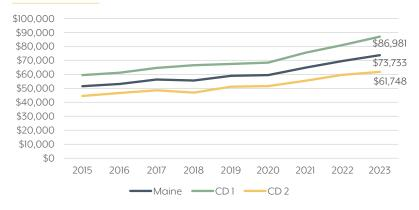




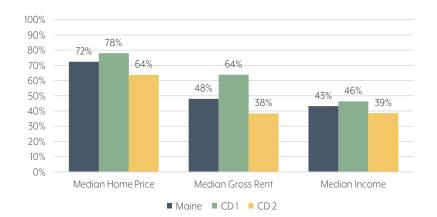
Median Rent



Median Income



Comparison of Percent Changes, 2015-2023



Maine's home prices, rents, and household incomes have all risen steadily since 2020. However, overall income growth has not kept pace with increasing home prices and rents. From 2015 through 2023, Maine's median household income increased by 43%. During that same period, median home price increased by 72% and rents increased by 48%. Whether renting or buying, housing has become less affordable for the median household in Maine.

The First Congressional District (CD1) saw the largest growth in all three areas, with the growth in home prices exceeding income growth by 32 percentage points and rent growth exceeding income growth by 18 percentage points.

In the Second Congressional District (CD2), rent and income growth were approximately the same over this time period. However, growth in home prices exceeded income growth by 25 percentage points.

9 2024 Federal Funds Report

2024 Funding and Federal Sources by Congressional District

Ā	CD1 Floureholds/Units 308 480 480 728 259 1,399 7,312 7,12 7,12 7,12 7,12 7,12 7,12 7,12 7,	Funding Amount \$84.203.159 \$78.814.125 \$110,489.795 \$1126.525 \$3.121.465 \$3.121.465 \$3.121.465 \$3.121.465 \$3.121.465 \$3.121.465	CD2 Flouseholds/Units 617 149 130 811 811 811 5,470	Funding Amount \$127,078,771 \$32,591,784 \$34,096,307 \$334,096,307 \$3310,005 \$332,5984 \$3,2179,691	Maine Households/Units 925 629 858 858 1,070 5,2,210 7,582	Funding Amount \$211,281,930 \$111,405,907 \$144,586,102 \$4,336,530 \$23,457,449	Income Eligibility Limit II3% of AMI or State Median Income, whichever is greater 100% of AMI or State Median Income for households with fewer than Income for households with fewer than Income for households and market 30% of AMI, 50% of AMI, 60% of AMI, and market 30% of AMI, 50% of AMI, 60% of AMI, and market 50% of ELP or 60% State Median hoome
Tox-Exempt Housing Bonds 308 no Low Income Housing Tox Credits, HOME 480 Low Income Housing Tox Credits, HOME 480 Partership Grant, & Housing Trust Fund 728 Low Income Housing Tox Credits, HOME 728 Partership Grant, & Housing Trust Fund 728 U.S. Deportment of Health and Human 259 Services, LHEAP Grant 11,399 Services, LHEAP Grant 2112 Services, LHEAP Regrant 2112 Services, LHEAP Grant 2112 Services, LHEAP Regrant 2112 Services, LHEAP Regrant 2112 <tr< th=""><th></th><th>\$84,203,159 \$78,814,123 \$110,489,795 \$1126,525 \$5,121,465 \$841,804 \$841,804</th><th>617 149 130 811 6.470</th><th>\$127,078,771 \$32,591,784 \$34,096,307 \$3,210,005 \$3,210,005 \$3,210,005 \$3,210,005</th><th>925 629 858 1,070 52,210</th><th>\$211,281,930 \$111,405,907 \$144,586,102 \$4,336,530 \$4,357,449</th><th>II5% of AMI or State Median Income, withchever is greater. 100% of AMI or State Median Income for households with fewer than three individuals. 30% of AMI, 50% of AMI, 60% of AMI, and market 30% of AMI, 50% of AMI, 60% of AMI, and market 150% of FLD or 60% State Median I50% of FLD or 60% State Median Income I50% of FLD or 60% State Median Income</th></tr<>		\$84,203,159 \$78,814,123 \$110,489,795 \$1126,525 \$5,121,465 \$841,804 \$841,804	617 149 130 811 6.470	\$127,078,771 \$32,591,784 \$34,096,307 \$3,210,005 \$3,210,005 \$3,210,005 \$3,210,005	925 629 858 1,070 52,210	\$211,281,930 \$111,405,907 \$144,586,102 \$4,336,530 \$4,357,449	II5% of AMI or State Median Income, withchever is greater. 100% of AMI or State Median Income for households with fewer than three individuals. 30% of AMI, 50% of AMI, 60% of AMI, and market 30% of AMI, 50% of AMI, 60% of AMI, and market 150% of FLD or 60% State Median I50% of FLD or 60% State Median Income I50% of FLD or 60% State Median Income
TaxExempt Housing Bonds 308 In Low Income Housing Tax Credits, HOME 480 In Low Income Housing Tax Credits, HOME 480 In Low Income Housing Tax Credits, HOME 480 In Low Income Housing Tax Credits, HOME 728 In US Department of Health and Human 259 Services, LHEAP Rogram US Department of Health and Human 2112 Services, LHEAP Rogram US Department of Health and Human 2113 Services, LHEAP Rogram US Department of Health and Human 2113 Services, LHEAP Rogram US Department of Health and Human 2113 Services, LHEAP Rogram US Department of Health and Human 2113 Services, LHEAP Rogram US Department of Health and Human 2113 Services, LHEAP Rogram US Department of Health and Human 2113 Services, LHEAP Rogram US Department of Health and Human <td></td> <td>\$84,203,159 \$78,814,123 \$110,489,795 \$110,489,795 \$1126,525 \$5,121,465 \$841,804 \$841,804 \$344</td> <td>617 149 130 811 5,470</td> <td>\$127,078,771 \$32,591,784 \$34,096,307 \$3,210,005 \$3,210,005 \$3,210,005 \$3,210,005 \$3,210,005</td> <td>925 629 858 1,070 52,210</td> <td>\$211,281,930 \$111,405,907 \$144,586,102 \$4,336,530 \$4,336,530 \$23,457,449</td> <td>II3% of AMI or State Median Income, whichever is greater. (D0% of AMI or State Median Income for households with fewer than three individuals. 30% of AMI, 50% of AMI, 60% of AMI, and market and market IS0% of FLD or 60% State Median I50% of FLD or 60% State Median I50% of FLD or 60% State Median Income</td>		\$84,203,159 \$78,814,123 \$110,489,795 \$110,489,795 \$1126,525 \$5,121,465 \$841,804 \$841,804 \$344	617 149 130 811 5,470	\$127,078,771 \$32,591,784 \$34,096,307 \$3,210,005 \$3,210,005 \$3,210,005 \$3,210,005 \$3,210,005	925 629 858 1,070 52,210	\$211,281,930 \$111,405,907 \$144,586,102 \$4,336,530 \$4,336,530 \$23,457,449	II3% of AMI or State Median Income, whichever is greater. (D0% of AMI or State Median Income for households with fewer than three individuals. 30% of AMI, 50% of AMI, 60% of AMI, and market and market IS0% of FLD or 60% State Median I50% of FLD or 60% State Median I50% of FLD or 60% State Median Income
Iow Income Housing Tax Credits, HOME 480 In Exartership Grant, & Housing Tax Fund 480 Iow Income Housing Tax Credits, HOME 728 US. Department of Health and Human 259 Services, LHEAP Grant 11,399 Services, LHEAP Grant 2112 Services, LHEAP Rogrant		\$78,814,123 \$110,489,795 \$1126,525 \$5,121,465 \$841,804 \$841,804 \$344	149 130 811 40.811 5,470	\$32,591,784 \$34,096,307 \$3,210,005 \$3,210,005 \$18,335,984 \$2,179,691	629 858 1,070 52,210 7,582	\$111,405,907 \$144,586,102 \$4,336,530 \$4,336,530 \$23,457,449	30% of AMI, 50% of AMI, 60% of AMI, and market 30% of AMI, 50% of AMI, 60% of AMI, and market 150% of FLP or 60% State Median 150% of FLP or 60% State Median 150% of FLP or 60% State Median hoome
Image: Construct Found 480 Image: Construct Fund 480 Image: Construct Fund 738 Image: Construct Fund 739 Image: Construct Fund 731 Image: Const Fund<	Ē	\$78,814,125 \$110,489,795 \$1,126,525 \$5,121,465 \$841,804 \$841,804 \$344	149 130 811 5,470	\$32,591,784 \$34,096,307 \$3,210,005 \$3,210,005 \$18,335,984 \$2,179,691	629 858 1,070 52,210 7,582	\$III,405,907 \$I44,586,102 \$4,336,530 \$23,457,449	30% of AMI, 50% of AMI, 60% of AMI, and market and market and market 150% of FLP or 60% State Median 150% of FLP or 60% State Median 150% of FLP or 60% State Median 150% of FLP or 60% State Median ncome
an Low income Housing Trust Fund Partership Grant, & Housing Trust Fund 728 U.S. Deportment of Health and Human Services, LIHEAP Grant 259 U.S. Deportment of Health and Human Services, LIHEAP Grant 13399 U.S. Deportment of Health and Human Services, LIHEAP Polyant 2,112 U.S. Deportment of Health and Human Services, LIHEAP Polyant 2,112 U.S. Deportment of Health and Human Services, LIHEAP Polyant 2,112 U.S. Deportment of Health and Human Services, LIHEAP Polyant 2,112 U.S. Deportment of Health and Human Services, LIHEAP Polyant 2,112 U.S. Deportment of Health and Human Services, LIHEAP Polyant 2,112 U.S. Deportment of Health and Human Services, LIHEAP Polyant 2,112 U.S. Deportment of Health and Human Services, LIHEAP Polyant 2,112 Deportment of Energy, Weatherization Assistance Program & U.S. DHHS LIHEAP Program 145 Program U.S. DHAS LIHEAP 257 Pumps 257 257		\$110,489,795 \$1,126,525 \$5,121,465 \$841,804 \$344	130 811 40,811 5,470	\$34,096,307 \$3,210,005 \$18,335,984 \$21,779,691	858 1,070 52,210 7,582	\$144,586,102 \$4,336,530 \$23,457,449	30% of AMI, 50% of AMI, 60% of AMI, and market 150% of FLP or 60% State Median Income 150% of FLP or 60% State Median Income
U.S. Department of Health and Human Services, LHEAP Grant 259 U.S. Department of Health and Human 213 Services, LHEAP Grant 11,339 U.S. Department of Health and Human 2,112 Services, LHEAP Grant 2,113 U.S. Department of Health and Human 2,112 Services, LHEAP Grant 2,112 U.S. Department of Health and Human 2,112 Services, LHEAP Grant 2,112 U.S. Department of Health and Human 2,112 Services, LHEAP Grant 2,112 U.S. Department of Relety, Weatherization 145 Assistance Program & U.S. DHIS LHEAP 145 Program 2,05 Pagram 2,05 Pagram 2,57 Pumps 257		\$1,126,525 \$5,121,465 \$841,804 \$344	811 40,811 5,470	\$3,210,005 \$18,335,984 \$2,179,691	1,070 52,210 7,582	\$4,336,530 \$23,457,449	150% of FLP or 60% State Median Income 150% of FLP or 60% State Median Income
U.S. Deportment of Health and Human 259 Services, LIHEAP Grant 259 U.S. Deportment of Health and Human 2139 Services, LIHEAP Grant 11339 U.S. Deportment of Health and Human 2,112 Services, LIHEAP Grant 2,112 U.S. Deportment of Health and Human 2,112 U.S. Deportment of Human 2,112 Services, LIHEAP Grant 2,112 U.S. Deportment of Human 2,112 U.S. Deportment of Health 2,127 U.S. Deportment of Human 2,112 U.S. Deportment of Health 2,127 U.S. Deportment of Level Annother 2,112 U.S. Deportment of Level Annother 2,112 U.S. Deportment of Level Annother 2,112 U.S. Deportment of Health 2,127 U.S. Deportment of Annother 2,112 U.S. Deportment of Annother 2,112 U.S. Deportment of Health 2,127 U.S. Deportment 0,120 U.S. Deportment		\$1,126,525 \$5,121,465 \$841,804 \$344	811 40,811 5,470	\$3,210,005 \$18,335,984 \$2,179,691	1,070 52,210 7,582	\$4,336,530 \$23,457,449	150% of FLP or 60% State Median Income 150% of FLP or 60% State Median Income
U.S. Department of Health and Human Services. LIHEAP Frogram U.S. Department of Health and Human Services. LIHEAP Program U.S. Department of Health and Human Services. LIHEAP Frogram U.S. Department of Health and Human U.S. Department of Health and Human Services. LIHEAP Grant U.S. Department of Energy, Wealth and Human Program Program Program & U.S. DHHS LIHEAP Program Program HILD. Land Harvard Abstrated HILD. Land Harvard Abstrated		\$5,121,465 \$841,804 \$344	40,811 5,470	\$18,335,984 \$2,179,691	52,210 7,582	\$23,457,449	150% of FLP or 60% State Median Income
U.S. Department of Health and Human Services, LHEAP Program U.S. Department of Health and Human U.S. Department of Energy, Weatherization Assistance Program & U.S. DHHS LIHEAP Program Program Program & U.S. DHHS LIHEAP Program Hill Land Harvard Abritanoid		\$841,804 \$344	5,470	\$2,179,691	7,582		
ogram U.S. Department of Health and Human Services, LHEAP Grant Services, LHEAP Grant ance U.S. Department of Energy, Wontherization H45 Program & U.S. DHHS LHEAP Program & U		\$344				\$3,021,495	150% of FLP or 60% State Median Income
ance U.S. Department of Energy, Weatherization 145 Assistance Program & U.S. DHHS LIHEAP Program Program Performent of Energy, SERC Grant for Heat Pumps				\$241,762	0	\$242,106	150% of FLP or 60% State Median Income
Department of Energy, SERC Grant for Hear 257 Pumps HILD-1 and Hommed Abremant		\$1,601,683	507	\$5,963,011	652	\$7,564,694	200% of ELP
HIID. I and Hoored Andrement		\$1,372,459	508	\$2,522,588	765	\$3,895,047	150% of FLP or 60% State Median Income
	4	\$84,032			4	\$84,032	80% AMI
ts Section 8 Project-Based Assistance 4,697 9	4,697	\$58,267,739	3,283	\$32,287,366	7,980	\$90,555,105	30% of AMI
Section 8 Vouchers Section 8 Housing Choice Vouchers, Mod 1,593 \$20,71 Rehab, Portable Vouchers	1,593	\$20,712,343	2,003	\$17,755,964	3,596	\$38,468,307	30% of AMI
Stability Through Engagement Program (STEP) Federal HOME Grant 102 \$1,67	102	\$1,675,428	06	\$454,824	192	\$2,130,252	50% of AMI (10% can be 80% of AMI)
Homeless Assistance							
Funding Emergency Shelters & Navigators Emergency Solutions Grant 18 Providers \$82	18 Providers	\$821,668	28 Providers	\$570,135	46 Providers	\$1,391,803	N/A
Homeless Programs & Projects Continuum of Care Planning Grant \$25		\$252,788		\$252,788	0	\$505,575	N/A
Homeless Management Information System (HMIS) Grant HMIS Grant \$117		\$172,444		\$172,444	0	\$344,888	N/A
COVID-19 Response Assistance							
nce (ERA) 1,001	100'1	\$2,100,000			100'1		N/A
Homeowner Assistance Fund 620 \$4,95	620	\$4,951,692	840	\$4,839,979	1,460	\$9,791,670	N/A

AMI is Area Median Income. FPL is Federal Poverty Level