Homeless Statistics: State Fiscal Year 2018

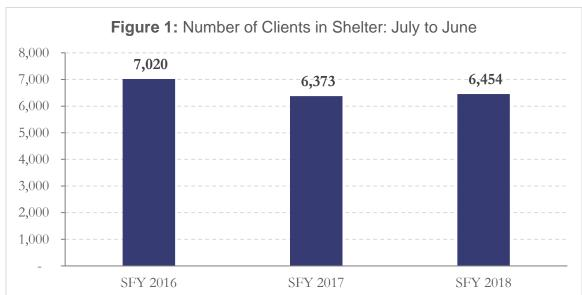
(July 2017 - June 2018)



HELPING MAINERS RENT, BUY & HEAT THEIR HOMES SINCE 1969

Clients in Shelter

The total is a combination of two data elements: 1) U.S. Housing and Urban Development (HUD) System Performance Measure (SPM) 3 – Number of Homeless Persons; and, 2) estimated client count for Domestic Violence shelters based on the 2015 – 2017 Consolidated Annual Performance and Evaluation Plan (CAPER). Data on clients in Domestic Violence shelters are most reliable from the CAPER, which is reported on the calendar year and unduplicated at the project level. Beginning in July 2018, the Maine Coalition to End Domestic Violence adapted a new database that is better suited at providing a more accurate client count on an ad-hoc basis.



Sources: 1) For Emergency Shelters: HUD System Performance Measure (SPM) 3 - Number of Homeless Persons. 2) For Domestic Violence Shelters: estimate based on 2015 - 2017 Consolidated Annual Performance and Evaluation Report (CAPER).

Notes: HUD SPM 3 is an unduplicated count of clients in emergency shelters. For the the reporting periods above Domestic Violence shelters have not had a HMIS comparable database to unduplicate, the CAPER unduplicates at the project level not at the system level as the SPM, possibly leading to an increased count of clients.

Table 1: Average Length of Time (Days) in Shelter July to June	
SFY 2016	75
SFY 2017	59
SFY 2018	62
Source: HUD System Performance Measure 1 – Length of Time Persons Remain Homeless	

Note: Does not include data for Domestic Violence Shelters

OF NOTE:

- The number of clients in shelter increased by 1% (81) during State Fiscal Year (SFY) 2018 compared to SFY 2017.
- The average length of time in an emergency shelter was 62 days in SFY 2018 an increase of three days compared to SFY 2017.

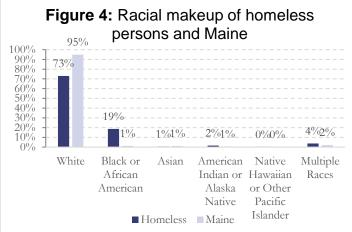
Demographic Estimates

Estimates were calculated utilizing the demographic data found in the 2017 CAPER and the client count for SFY 2018.



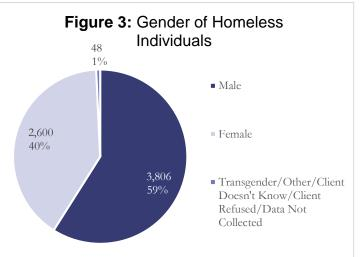
Sources: 1) 2017 CAPER 2) HUD System Performance Measure 3 - Number of Homeless Persons 3) DV Client Count Estimate

Note: Total does not sum to 6,454. Ten were: Client Doesn't Know/Client Refused/ Data not Collected

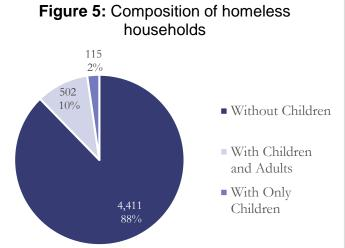


Sources: 1) 2017 CAPER 2) HUD System Performance Measure 3 - Number of Homeless Persons 3) DV Client Count Estimate

Note: 2% = Client Doesn't Know/Client Refused/Data Not Collected



Sources: 1) 2017 CAPER 2) HUD System Performance Measure 3 - Number of Homeless Persons 3) DV Client Count Estimate



Sources: 1) 2017 CAPER 2) HUD System Performance Measure 3 - Number of Homeless Persons 3) DV Client Count Estimate

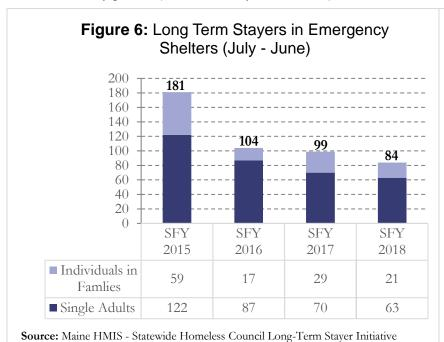
OF NOTE:

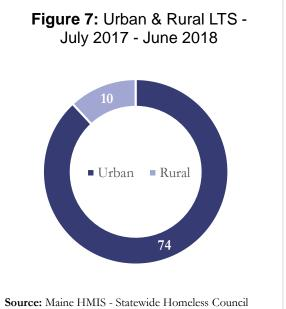
- Nearly one-third (31%) of those experiencing homelessness are under the age of 25: 19% (1,219) are youth under 18 predominately within families; and 12% (766) are young adults 18–24 in all types of households.
- A disproportionate number of blacks or African Americans are experiencing homelessness. Maine's population is 1% black or African American compared to 19% of the homeless population.



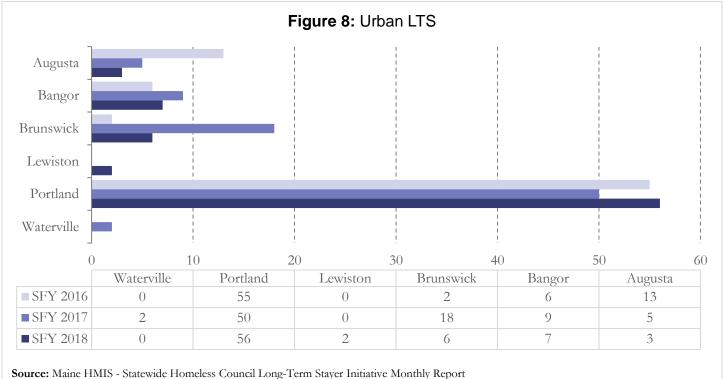
Long Term Stayers in Emergency Shelters

Long Term Stayers (LTS) are defined as people staying more than 180 cumulative days in shelters (or outdoors) within a 365-day period (not necessarily consecutive).





Long-Term Stayer Initiative Monthly Report



OF NOTE:

- There was a 15% decrease in LTS, from 99 to 84, between SFY 2017 to SFY 2018.
- Two-thirds of LTS in Maine are in Portland.

